

Kavinace® OS

Target the cellular consequences of sleeplessness with a formulation proven to significantly improve both sleep onset and efficiency after the first dose^{1,2*}

Patient Profile

- ☐ Requires quick relief from sleeplessness
- ☐ Needs help falling asleep
- ☐ Unhealthy lifestyle habits
- ☐ Known or suspected immune activity



Key Ingredients

L-theanine

- Amino acid that acts as a glutamate receptor antagonist, shown significantly reduce stress^{4*}
- Modulates the immune response by regulating the secretion of INF-y, IL-2 and IL-10, cytokines shown to increase after strenuous activity and display sleep regulating properties²⁰⁻²³

Astaxanthin

- Carotenoid that can have inhibitory effects on macrophage activity, IL-1 and IL-6 expression, and Nf-kB phosphorylation, impacting chronic and acute immune responses^{17,18*}
- Shown to significantly improve sleep onset when taken with zinc^{6*}

Magnesium (as magnesium bisglycinate chelate)

Cofactor for multiple mechanisms in the body including the production of serotonin and acting as a GABA agonist7*

Zinc (as zinc bisglycinate chelate)

- Essential micronutrient cofactor for the antioxidant enzyme superoxide dismutase (SOD)^{8*}
- Zinc deficiency is directly associated with increased biomarkers of oxidative stress and inflammatory cytokines⁹

Melatonin

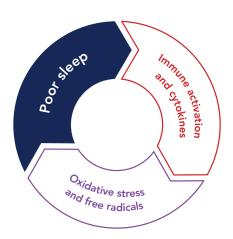
- Antioxidant and hormone important for the regulation of the sleep-wake cycle^{10*}
- Melatonin restores the circadian rhythm dependent activity of mast cells, important for the allergic and inflammatory cascade and immune response to pathogens¹⁹

The Science



- The nervous system works with the immune system to regulate the sleep-wake cycle and the immune response^{11,12}
- During daytime activity, the immune system generates free radicals and depletes antioxidants¹³
- During bedtime hours, accumulated free radicals can stimulate the immune system with the adaptive immune system at its most active¹²
- Poor sleep has been shown to increase oxidative stress markers, perpetuating the Immune-Sleep Cycle¹³⁻¹⁵

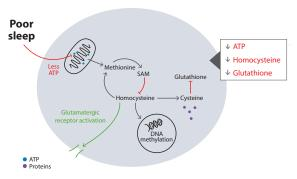
The Immune-Sleep Cycle



*These statements have not been evaluated by the Food and Drug Administration.
This product is not intended to diagnose, treat, cure or prevent any disease.

MORE SCIENCE BEHIND KAVINACE®

Figure 1. Cellular Impact of Sleep Deprivation



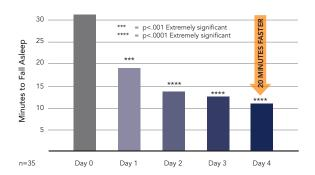
One night of poor sleep changes cellular metabolic function (Figure 1.)1

Metabolic changes worsen the Immune-Sleep Cycle, perpetuating more sleepless nights¹

- Decreased antioxidant capacity increases susceptibility to negative effects of free radicals and oxidative stress1
- Oxidative stress modulates immune regulators like Nf-kB16
- Wake promoting substances (hormones and neurotransmitters) respond to immune activation and further disrupt sleep^{11, 15}

The uniquely formulated blend of Kavinace OS comprehensively intervenes at every portion of the Immune-Sleep Cycle*

Figure 2. Kavinace OS Decreases Sleep Latency



Researched ingredient blend, proven results*

Study participants were prescreened for poor sleep (PSQI), received one serving of Kavinace OS at bedtime for seven days, and submitted a daily sleep diary

- Fall asleep quickly. Extremely significant reductions in sleep latency were reported after the first dose of Kavinace OS, with ongoing improvement through day four²
- Sleep better. Significant improvement in sleep efficiency, or total sleep time relative to time in bed, was reported after one dose of Kavinace OS2*

Kavinace OS provides quick relief from sleeplessness at the symptom and cellular level*

NeuroScience supplements undergo rigorous, product specific third-party testing to guarantee label claims of each ingredient and the absence of heavy metals, pesticides, residual solvents, and microbes

Suggested Use: Take 2 capsules at bedtime or as directed by your healthcare provider. Do not exceed suggested use



Other ingredients: Vegetable capsule (hypromellose, water), organic rice concentrate, microcrystalline cellulose, dicalcium phosphate, citric acid, and glycine.

Trivedi M, et al. PLoS One. 2017;12(7):e0181978.
Data on file. 2019. NeuroScience, Osceola, WI 54020.
Kakuda T, et al. Biosci Biotechnol Biochem. 2002;66(12):2683-6.
Kimura K, et al. Biol Psychol. 2007;74(1):39-45.
Wu H, et al. Mar Drugs. 2015;13(9):5750-66.
Saito H, et al. Mol Nutr Food Res. 2017;61(5):1600882.
Schwalfenberg G, et al. Scientifica. 2017;4179326.
Nedd S, et al. J Mol Biol. 2014;426(24):4172-4124.
Prasad AS and Bao B. Antioxidants (Basel). 2019 Jun 6;8(6). pii:E164.

Pandi-Perumal S, et al. Prog Neurobiol. 2008;85(3):225-53.

- 1;3/(2):247-51. Jyant P, et al. Nat Rev Immunol. 2004;4:457-67. Luyster FS, et al. Sleep. 2012;35(6):727-34. Lugrin et al. 2014; Hussain et al. 2016; Liu et al. 2017.

- Lee S, et al. Astaxan Inhib Nitric. 2003; 16(1):97-105. Kishimoto Y. et al. Eur J Nutr (2010) 49: 119. Carpentieri et al./Pharmacological Research 65 (2012).



ltem Number	Available Sizes	Serving Size
20053	60 capsule	2 Capsules

- Pongratz G and Straub R. Arthritis Res Ther. 2014;16:504. Cermakian N, et al. Chronobiol Int. 2013 Aug;30(7):870-88. Gulec M, et al. Prog Neuropsychopharacol Biol Psychiatry. 2012 Jun 1;37(2):247-51.

- Juszkiewicz et al. 2019. Journal of the International Society of Sports Nutrition 16:7.
 21. Kushikata T, Fang J, Krueger JM. 1999. J Interferon Cytokine Res 19: 1025–1030.
 22. Zu Kubota T, Brown RA, Fang J, Krueger JM. Am J Physiol Regul Integr Comp Physiol 281: R1004–R1012, 2001.
 23. Kubota T, Majde JA, Brown RA, Krueger JM. 2001. J Neuroimmunol 119:192–198. 119:192-198

^{*}These statements have not been evaluated by the Food and Drug Administration. This product is not intended to diagnose, treat, cure or prevent any disease.